### It accepts



Smart Coin Card or a program



Banknotes



Coins and/or tokens



Certified payment system for self-service banking transactions with bank card and Smartphone.



QR Code



The control unit has been designed for simple and intuitive use. Wide liquid crystal display. Secure payment system for 24 hours use.



### It delivers





and/or tokens 2 hoppers

The operator can configure each passage to create personalized programs without need of an external PC

## Photocells' Barrier (Optional)

Thanks to the photocells' barrier it is possible to detect any vehicle's shape, optimizing the horizontal brush contact and the drying blade pass.



### High precision of detection Automatic detection of particular shapes

(I. E. Pickup, Skibox, Lightbars, etc.)



Horizontal High Pressure.





### Structure

- Hot dip galvanized and painted steel structure
- ABS plastic claddings (optional)
- Direct gantry drive with frequency converter
- High resistance rivets "aeronautic" type
- Stainless steel bolts

### **Vertical brushes**

- Hot dip galvanized steel single cross beam
- Electrical positioning drive with frequency converter
- Double cross over on front and back of the vehicle
- Double inclination and locking by cylinder
- Electronic power control

### Horizontal brush

- Electrical uplift with frequency converter
- Electronic power control
- Stainless steel sliding guides
- Fall prevention system and belts loosening detection

### Drying

- Contour following stainless steel blade with 3 position tilt
- Electrical uplift with frequency converter
- Stainless steel sliding guides
- Side drying 2 electric blowers
- Fall prevention system (with spring-loaded hook) and belts loosening detection

### Standard equipment

- Hydraulic system with dedicated solenoid valves and piping
- Shampoo dosing pump
- Wax dosing pump
- Single festoon supply system (wall hanging)
- Control panel in dedicated wall box
- 5 inverter
- Fully integrated preset self-service kit

### Advanced technology for a lasting success and reliability

### **TECHNICAL FEATURES**

### Dimensions Stargate S9 (in millimetres)

Washing height	2.100	2.300	2.500	2.800
Machine height	*3.100 (2.980)	*3.300 (3.180)	*3.500 (3.380)	*3.800 (3.680)
Machine width	*3.715 (3.600)			
Washing width	2.520			
Machine depth	*2.400 (1.690)			
Machine weight "R" version (Photocells' Barrier) - Optional	*2.580			
Machine weight	1.790	1.850	1.930	2.100
Distance between rails	3.000 (2.800 upon demand)			
Rails length	10.000	10.000	10.000	12.000

<sup>\*</sup>Max dimensions with ABS claddings

### Hall or washing bay dimensions for vehicles 5 meters long (in millimetres)

Height			*3.600 (3.500)	
Width		**4.100	(4.600)	
Length	*9.900 *	* **9.600	(9.500)	**(9.000)

<sup>\*</sup>Dimensions with ABS claddings

### Technical data sheet

Drive speed	m/min	0-22
Water pressure	Bar	3-5
Air pressure	Bar	8
Voltage	Hz	400 3/N/PE 50
Total power	kW	16
Control voltage	٧	24
Drying power	kW	2x3 tetto + 2x4 lateral

### High pressure pumps (optionals)

Water high pressure	Bar	80

Data are merely indicative and are not binding.

### AQUARAMA Srl Località Piano, 38 - 12060 Novello (CN) - ITALIA Tel. +39 0173 776822 - Fax +39 0173 792501 - info@aquarama.it





# 5 TARGATE 59









<sup>()</sup> Dimensions with standard aluminium cladding

<sup>\*\*</sup>With optional safety anti-crush device.

<sup>()</sup> Dimensions with standard aluminium cladding



Image for illustrative purposes only.

The gantry model shown is equipped with optional.

### COLOURS AVAILABLE

Yellow Ral 1003

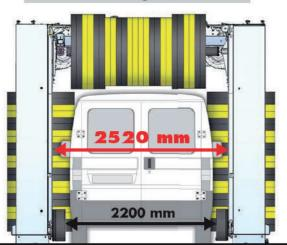


Red Ral 3001





### Washing width



### Available washing heights

2800 mm

2500 mm

2300 mm

2100 mm



## Tubes StarGuide

Stainless steel wheels guide tubes available in the following sizes: 6, 9, 12 mt.

The LEDs on the wheel guide tubes, coordinated with the traffic lights (green-forward, red-stop, yellow-back), facilitate handling during the vehicle positioning phase. Multicolor LEDs accompany the entire wash cycle.

### Version StarLight

The bright white led bar lights up the darkness for an optimal view even during evening washes or in shaded areas.

The new restyling focuses on aesthetics without forgetting functionality.





### Waterfall Mousse

The Waterfall Mousse foam Arc creates a new sensory experience for car washing.

The multicolor LED bar accompanies the entire prewash phase.



### Drying

Contour following stainless steel horizontal blade, tilting in 3 positions.

Two horizontal electric blowers 3 kW/each. Two lateral electric blowers 4 kW/each.

### Security

Lifting belt loosening alarm.
Blade anti-fall locking system on drying.





The bristles rub the bodywork accurately and uniformly avoiding washing GAP.
This movement also generates a self-cleaning effect on the brush itself and faster drying.

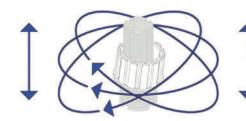
washing, guaranteeing optimal results.

Thanks to the oscillating movement, the

exclusive WaveTech system simulates manual



- DELICACY AND EFFICIENCY ON BODYWORK FOR GREAT RESULTS
- WASH UNIFORMITY
- AESTHETICS/ATTRACTIVE MOVEMENT





## Low maintenance thanks to self-lubricating materials



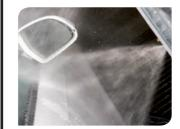




Measurement movements with two sensors for maximum precision and reliability.

### A WIDE RANGE OF ACCESSORIES

### High pressure system pre-wash



Fixed Side with Turbo Nozzles
Fixed lateral jets for a

power ful pre-wash.



Top Contour Following with Turbo Nozzles

High pressure on threeposition tilting blade for more effective dirt removal. Excluded on Stargate S111.



Wheel Wash Twister
Tilting wheel washer with integrated

high rotating pressure for accurate cleaning of wheels, wheel arches and the side of vehicle. The inversion of rotation and inclination of the brush allows an accurate cleaning of rims of various dimensions.

### Wash Wheels High Pressure Nozzles



The presence of the nozzles at the level of the wheel washers ensures an accurate rims cleaning.



CABINET

### High pressure pumps system

Choices of 42, 84 or 126 liters high pressure pumps system, for a powerful pre-wash.

Available in insulated outdoor cabinet or in frame for technical room.

FRAME

## LED traffic light integrated in the gantry leg



Wide traffic light with LEDs, sliding display. Perfect also in bright light conditions.





**Textile**HP pre-wash recommended.